# **USER MANUAL**



Thank you for choosing Better Bathrooms.

Please read this manual before installing your product and keep for future reference.



#### **Product**

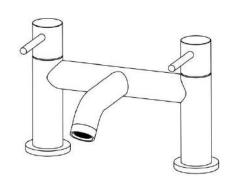
ARIMB005 - Arissa Matt Black Deck Mounted Bath Filler Tap

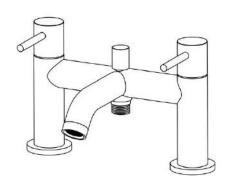
ARIBB005 - Arissa Brushed Brass Deck Mounted Bath Filler Tap

ARICH005 - Arissa Chrome Deck Mounted Bath Filler Tap

ARIMB006 - Arissa Matt Black Deck Mounted Bath Shower Mixer Tap

ARIBB006 - Arissa Brushed Brass Deck Mounted Bath Shower Mixer Tap





- Single-person assembly
- Tools required
- We always recommend using professional tradespeople to install your product

#### Congratulations on your purchase

And welcome to our growing gang of savvy shoppers

We're on a mission to bring you extraordinary bathroom products, for less. From modern to traditional style ceramics, plus the gorgeous fixtures, fittings and furniture to match. So, you can fall in love with your space every single day.

As one of the UK's largest independent bathroom stores, we've received countless awards; including the National Business Awards UK, the Digital Entrepreneur Awards and being placed on The Sunday Times Fast Track 100.

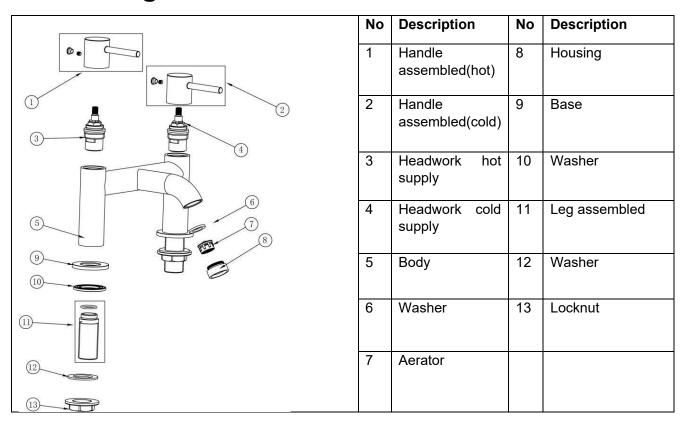
We hope your new product goes above and beyond your expectations. However, should any problems occur, please:

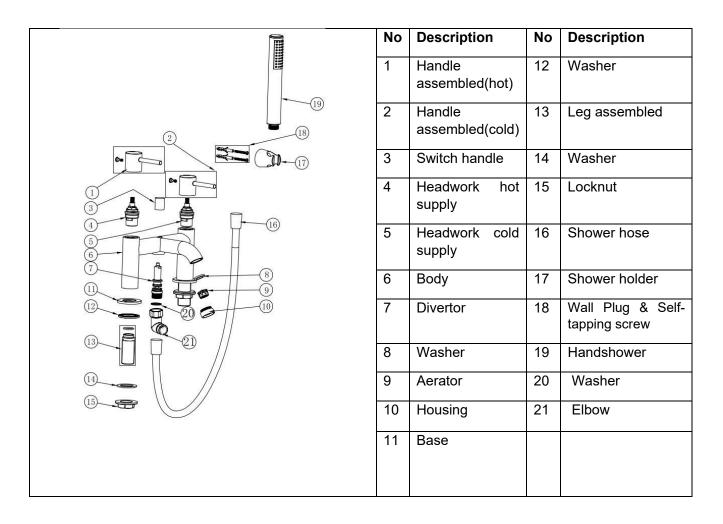
- log in to your account and contact our customer services team via your self-serve portal – <u>betterbathrooms.com/CustomerAccount/Login</u>
- contact us via betterbathrooms.com/content/contact-us

#### Important information

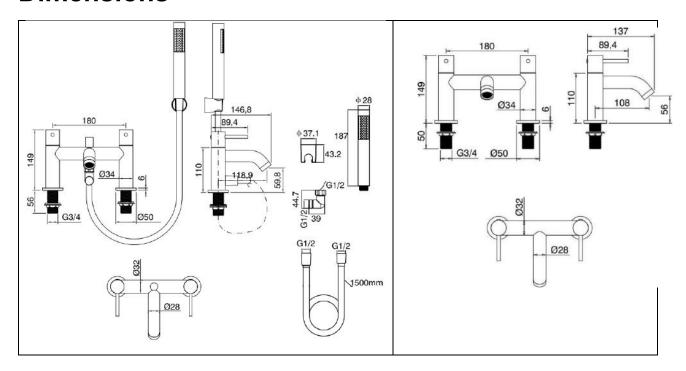
- Please read these instructions thoroughly and retain for future reference
- Installation must be carried out in compliance with The Water Fittings Regulations and Scottish Water Byelaws.
- The system must be flushed prior to installation
- Minimum and Maximum working pressure: 1 5 bar
- Pressures must be equal for optimum performance
- Please do not connect hot and cold water supply lines in reverse. This could result in hot water flowing from cold line and cause scalding.
- The feed-water temperature of water shall not exceed 85° C.
   Exceeding 85° may cause scalding, the service life of faucets might be shortened, or the faucet might be damaged.
- After installation, please make sure the faucet is securely mounted and checked for leaks.

#### Parts / Diagrams





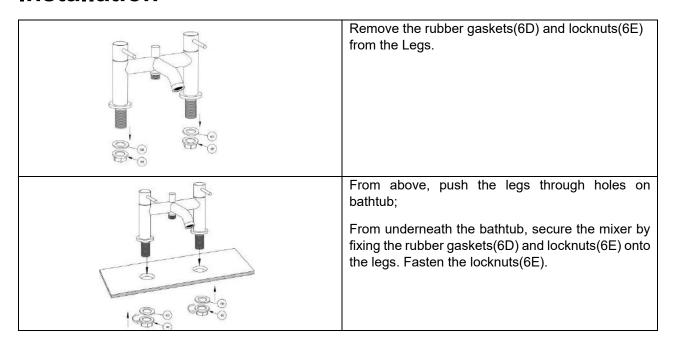
#### **Dimensions**

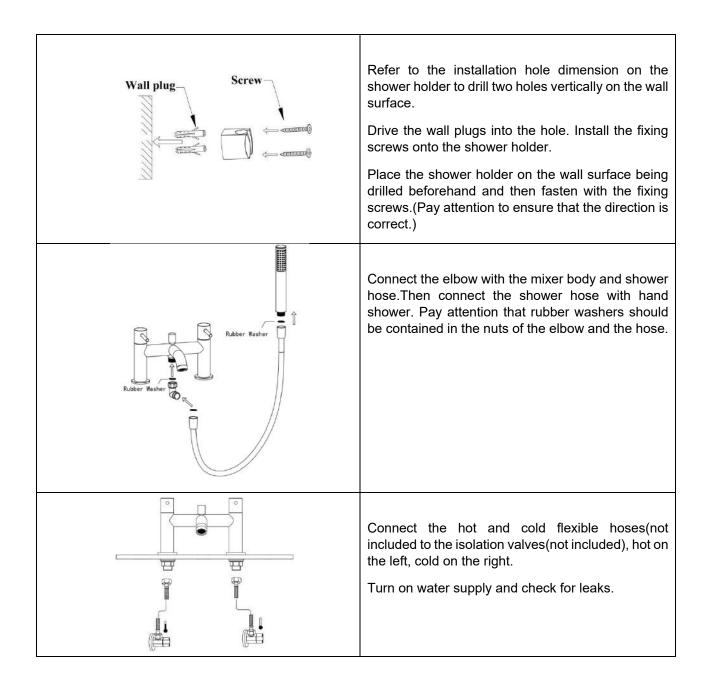


## **Tools required**

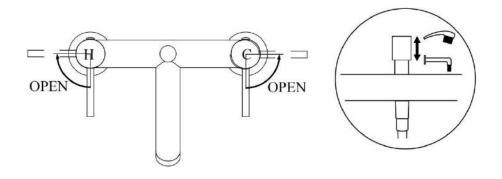
- Drill
- Spanner

#### Installation





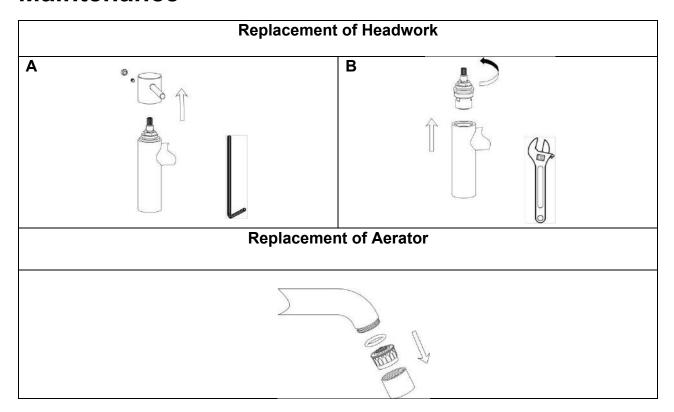
#### **Operation**



# **Troubleshooting**

| Issues          | Inspection Item  |
|-----------------|--|
| Poor water flow | Deck-mounted bath filler tap:  Is there blockage within the filter mesh on aerator(7)  Was the system flushed prior to installation  Is the headwork(3,4) free from debris  Deck-mounted bath shower mixer tap:  Is there blockage within the filter mesh on aerator(9)  Was the system flushed prior to installation  Is the headwork(4,5) free from debris   |
| Water leak      | Deck-mounted bath filler tap:  Is there damage or dirt within the O-rings of the headworks(3,4)  Is the headwork fully tighten by wrench(3,4)  Is there damage or dirt with the rubber washer(6) in the of aerator  Is the aerator housing(8) fully tightened  Is there damage within the rubber washer(10)under the base  Is there damage with the O-rings on the legs(11)  Deck-mounted bath shower mixer tap:  Is there damage or dirt within the O-rings of the headworks(4,5)  Is the headwork fully tighten by wrench(4,5)  Is there damage or dirt with the rubber washer(8) in the of aerator  Is the aerator housing(10) fully tightened  Is there damage within the rubber washer(12)under the base  Is there damage with the O-rings on the legs(13)  Is there damage with the O-rings on divertor(7)  Is there damage within the rubber washer inside the nuts of shower hose(16)  Is there damage with the O-rings on the elbow(21) |
| Handle loose    | Is the screw inside the handle(1,2) fully tightened  |
| Body loose      | Deck-mounted bath filler tap:  Is the locknut(13) underneath fully tightened  Deck-mounted bath shower mixer tap:  Is the locknut(15) underneath fully tightened   |

#### **Maintenance**



## Cleaning

To maintain the surface of your product, wipe with a clean damp cloth and wipe dry, do not use any abrasive cleaning agents or materials. If any harsh chemicals come into contact with the surface of the product, rinse and wipe clean immediately.

#### For more information

- · visit betterbathrooms.com
- · email customerservices@buyitdirect.co.uk
- call 03303903062
- write to Trident Business Park, Neptune Way, Huddersfield, HD2 1UA



Part of the BuyltDirect Group